

cryoport Science, Logistics, Certainty,

HIGH VOLUME SHIPMENT: LOADING THE SAFEPAK® XL

SECTION A

RECEIVING SHIPPER

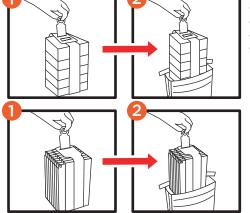
STEP 1

UNLATCHING INSTRUCTIONS

UNLATCH THE ENCLOSURE PER INSTRUCTION 9356, HOW TO UNLATCH & LATCH HIGH VOLUME ENCLOSURES

SECTION B

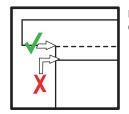
PREPARING THE SAFEPAK®XL (Please refer to Cryostrap® Instructions)



Open Bag and insert one rack into top opening. Lower rack completely into bag.



Flatten top section of pouch. Remove cover from adhesive strip, fold along crease (Detail A) and seal bag.



Detail A (close up of crease)



Fold tabs around edges and seal.

SECTION C

LOADING SAMPLES FOR SHIPMENT



Load the Safepak*XL into the Dewar



Allow it to sit in the bottom of the Dewar



Replace the dewar

IMPORTANT NOTE: Commodity and accessories must be pre-conditioned prior to loading into the sample chamber. A 20% reduction of holding time can occur if the materials are not preconditioned prior to loading into the shipper.

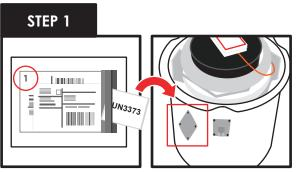


GENERAL PURPOSE SHIPPER

HIGH VOLUME SHIPMENT: LOADING THE SAFEPAK® XL

SECTION D

PACKAGING THE SHIPMENT



Remove documents from the shipping pouch #1.

Remove any classification labels from the shipping pouch and place on the metal diamond.



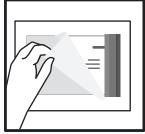
1. Sign and date.

2. Return all documents being shipped behind the Air Waybill Including any: Permits, Forms, Licenses, etc.

STEP 3

Once all documents are loaded:





1. Close the shipping pouch and remove sticker backing.



2. Place shipping pouch on the metal plate.



3. Close lid.

STEP 6

LATCH THE ENCLOSURE PER INSTRUCTION 9356, HOW TO UNLATCH & LATCH HIGH VOLUME ENCLOSURES

For those shipments containing regulated dangerous goods/hazardous materials, the shipper is responsible for correctly preparing the shipment according to the current International Air Transport Association (IATA) and International Civil Aviation Organization (ICAO) dangerous goods regulations.

This includes correct identification, classification, packaging, dangerous goods markings and labeling as well as completion of all pertinent and required documentation. The shipper is the customer who is preparing the shipment at each leg in the transportation of the dry dewar packaging.

24-hour Help Line (949) 470-2305

Cryoport, Inc. • 17305 Daimler St. • Irvine, CA 92614
Phone: 1-949-470-2300 | Fax: 1-949-470-2306
www.cryoport.com • e-mail contact: cs@cryoport.com