

**GENERAL PURPOSE SHIPPER** 

# **BATTERY RESET, REPLACEMENT & RECHARGE INSTRUCTIONS**

STEP 1

Open the Smartpak II® Housing located on the lid of the CXHVO shipper by unlatching the black latch and pivoting the lid upwards.



#### STEP 2

Partially lift the Smartpak II® from the foam cradle. Disconnect the thermocouple from the mini-USB port.



## STEP 3

Lift the Smartpak II<sup>®</sup> up out of the container.

Proceed to next steps.



TO REASSEMBLE UNIT FOLLOW THIS PROCEDURE IN REVERSE ORDER



SIDE 2




**GENERAL PURPOSE SHIPPER** 


#### **BATTERY RESET, REPLACEMENT & RECHARGE INSTRUCTIONS**

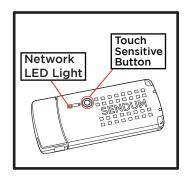
TO RESET

Default configuration of the Smartpak  $II^{\circ}$  is to record and transmit sensor data at 5-minute and 60-minute intervals, respectively when it is connected to a stable cellular network. The Smartpak  $II^{\circ}$  device can be effectively reset per the instructions below.

Continuously tap and release the touch sensitive button at the frequency of one tap per 3 seconds until the Network LED light turns on — regardless of what the color is (Red or Green). It should take approximately 5 taps for the Network LED light to turn on.



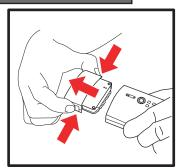




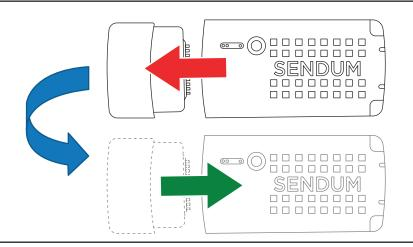
Wait to see a solid Green LED light. After 5 minutes, refresh your Live View™ link. The queued-up data should fully be displayed up to the timestamp you executed the step above.

PLEASE NOTE: The Network LED light may be "blinking" RED. The blinking could last up to one minute (depending on the cellular coverage condition) before it changes to a solid Green.

### TO REPLACE



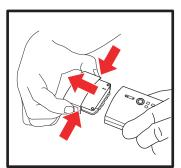
Detach Control Module and reattach it to the a fresh Battery Pack to the new battery pack.



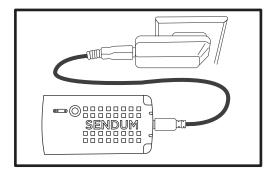
DEPLETED BATTERY

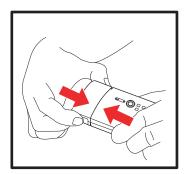
FRESH BATTERY

### TO RECHARGE



Detach Control Module and attach it to a Mini-USB Charger for 6 hours.





Reattach Control Module to Charge Battery Pack.

24-hour Help Line (949) 470-2305 Cryoport, Inc. • 17305 Daimler St. • Irvine, CA 92614
Phone: 1-949-470-2300 | Fax: 1-949-470-2306
www.cryoport.com • e-mail contact: cs@cryoport.com